Three-Dimensional Numerical Study of the inlet Temperature Effects on the Performance of Planar PEMFCs

Abdallah Mohammedi¹, Youcef Sahli², Hocine Ben Moussa¹

¹ Laboratoire des Etudes de Systèmes Energetiques Industriels (LESEI), Département de Mécanique, Faculté de Technologie, Université de Batna 2, Algeria

² Unité de Recherche en Energies Renouvelables en Milieu Saharien, URERMS, Centre de Développement des Energies Renouvelables, CDER 01000, Adrar, Algeria

*Corresponding author; Email: <u>a.mohammedi@univ-batna2.dz</u>.

Article Info

Article history:

Received April 03, 2022 Revised Mai 15, 2022 Accepted June 12, 2022

Keywords:

Fuel cell PEMFC Joule's effect power density CFD

ABSTRACT

In the present study, a CFD (computational fluid dynamics) threedimensional model is performed to investigate the effects of the inlet temperature on the power density, pressure and local transport phenomena of a single cell PEMFC (proton exchange membrane fuel cell) with straight channels. Deferent inlet temperatures of the reactants (333, 343 and 353 K) have been investigated using ANSYS-FLUENT. The interest of our work is focused on obtaining I-P and I-V curves as well as the pressure, hydrogen, oxygen and water mass fraction profiles to analyze the effect of the oxygen and hydrogen inlet temperature on the current, voltage and power densities of the studied PEMFC. From the results obtained its appears that the variation in the inlet temperature values of the PEMFC has a significant influence on the cell performances at medium and higher current density. Therefore, the results analysis of the three-dimensional and single-phase model indicates that the increase in the reactants' inlet temperature of the studied PEMFC shows a negative impact on the generated power densities, which have an inversely proportional effect.

I. Introduction

The need for new energy sources with less polluting emissions is the principal researchers' objective in the last decades. Owing to their higher efficiency and low emissions, fuel cells seem to be the best alternative technologies to produce clean energy [1, 2]. Additionally, the most regarded fuel cell technology recently is the Proton Exchange Membrane Fuel Cell (PEMFC) [3]. Even though existing of different types, the PEMFC has several advantages compared with other fuel cell types, from low operation temperature and high-power density to quick start-up and zero emissions. These advantages made this type the best adoption in the automotive sector and stationary power generation [4, 5].

Several works in the literature study the effects of the dimensional and physical parameters on the performance of this type of fuel cell. In this context, there are many experimental and numerical works that are conducted to improve the PEMFC performance based on the anodic and cathodic channel dimensions. Cooper et al. [6] have studied experimentally the effect of channel/land width and depth on PEMFC performances. Muthukumar et al. [7] have examined the impact of the width and height of the channels on PEMFC performances. Other works have concentrated on the study of the gas diffusion layer (GDL) and its characteristics such as porosity, thickness, permeability, water management and their impact on PEMFC performances. Fadzillah et al. [8] have realized a review paper concerned GDL and illustrates and better clarify the effect of the fiber diameter, porosity and

thickness and polytetrafluoroethylene of the GDL on the performances. Chun et al. [9] have presented a onedimensional numerical simulation to study the GDL properties and characteristics that influence the performances of the PEMFC. In another, the porosity, structure, thickness, and platinum loading of the catalyze layer (CL) presents also parameters affecting the PEMFC performances [10]. Hu et al. [11] have exposed a parametric analysis to optimize PEMFC performances, they have used many geometrical parameters, including the thickness of CL. Khajeh-Hosseini et al. [12] have presented a new mathematical model of the cathode CL to investigate the impact of several CL structural parameters. Furthermore, the impact of the membrane electrolyte assembly (MEA) is studied in a set of research to improve the PEMFCs performances. Khazee et al. [13] and Akyalçin et al [14] have investigated the membrane properties, including membrane thickness, and their impact on the performances. In addition, the impact of the flow arrangements (co-, counter-, and cross-flow) on the PEMFC performances is studied by Alaefour et al. [15-16]. Mohammadi et al. [17] have conducted a three-dimensional and steady-state simulation of a single cell of PEMFC to extract and conclude the optimal dimensions that permit the production of optimum performances. They have taken into account in their study the following dimensions: the ratio of channels' width and height, GDL, CL and membrane thicknesses as well as the flow arrangement. Additionally, to these dimensional parameters, the form of the channels' cross-section also presents a key parameter in the PEMFC performances' optimization. In this context, many shapes of the channels' cross-sections have been studied; Kumar and Reddy [18] have examined the hemispherical and triangular shapes' impact on the PEMFC performances. Ahmed and Sung [19] have studied the effect of the trapezoidal, parallelogram and rectangular cross-section channels formes on the PEMFC performances. Mohammadi et al. [20] have investigated the best shape of the cross-section channels comparing 30 forms of channel cross-sections. Also, the design of PEMFC's flow field channels, spiral, radial and bio-inspired, can contribute to improving the PEMFC performances [21-26]. For example, the tubular PEMFC with a twisted flow field is investigated by Mohammadi et al. [27].

In this work, and in a continuation of our previous work on the fuel cells [28-39], a three-dimensional (CFD) model is considered to study the impact of the inlet temperature on the current density, power density, pressure and hydrogen, oxygen, and water mass fractions' distributions of a single straight channel PEMFC. The considered three-dimensional model is supposed non-isothermal, single-phase steady-state and the domain of study is limited by a single PEMFC cell with straight channels according to co-flow arrangements. ANSYS-Fluent is used to solve the governing equations and to present the results of the three studied gases inlet temperatures (333, 343 and 353 K).

II. Physical and mathematical Model

The considered fuel cell in this work is limited to a single cell of PEMFC with straight channels and planar configuration. ANSYS-Design Modular Tool is used to create the geometries of the three-dimension single cell of the planar PEMFC. Fig. 1. The studied cell is composed of the current collectors, the gas flow channels, the gas diffusion layers, and the catalyst layers in both anodic and cathodic sides as well as the membrane in the middle of the sandwich. The dimensions of the components are given in Table 1. The simulation is carried out using the following assumptions:

-The system operates under isothermal and steady-state conditions.

- The reactants seeped in the anode and cathode channels are considered ideal and incompressible fluids.

- The flow regime is laminar and incompressible because the velocity and pressure gradients are very low.

- The membrane, catalyst (CL) and gas diffusion layer (GDL) are considered to be homogeneous and isotropic porous areas.

- The membrane is considered as an impermeable medium to the diffusion of reactant gases, and it is assumed to be fully hydrated.

- Butler-Volmer equation was taken into account for the electrochemical reactions and the species diffusion modeling.

- The elimination of the water liquid-phase produced from the electrochemical reactions and the phase change is not taken in consideration.

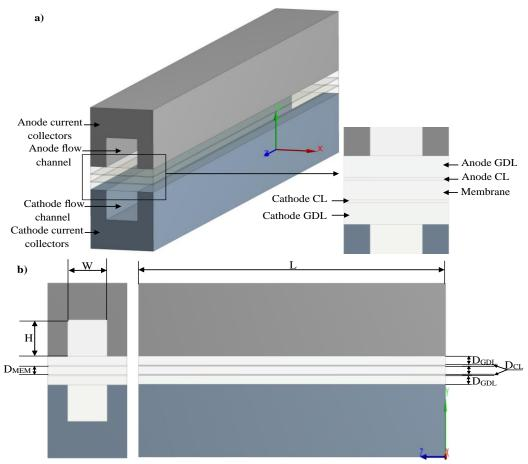


Figure 1. Studied PEMFC. [6]

In order to investigate the effect of the inlet temperature on the PEMFC performance, pressure drop and other transport characteristics, numerical simulations are carried out using the commercial CFD ANSYS-Fluent. The equations of the species transport, Navier-Stokes, energy, mass conservation, electrical charges, and Butler–Volmer are involved in the three-dimensional PEMFC model. The ANSYS PEMFC add-on Module manual describes and discusses in detail the model equations and the methods of implementation [17, 20 and 40].

Table 1. Geometric parameters		
Parameters	Units	Dimensions
Cell length (L)	mm	100
Channel width/ height (W/H)	mm	0.8
Gas diffusion layer thickness (D _{GDL})	mm	0.25
Catalyst layer thickness (D _{CL})	mm	0.028
Membrane thickness (D _{MEM})	mm	0.23

Dirichlet boundary conditions are applied at the inlet of the anodic and cathodic channels' sides for the species concentrations, temperature, and mass flow. The mass flow rates are considered constant at the inlet of each channel in all cases of the realized simulations. On the other hand, Neumann boundary conditions are employed for the other parameters along. At the interfaces fluid/solid, the non-slip boundary condition and zero species flux are considered.

At the outlets of the channels, the pressure outlet boundary condition is used, and a zero gradient is assumed in the flow direction (OZ) for the rest of the parameters. At the outer surface of the PEM fuel cell, the wall boundary conditions are employed in the realized simulations.

II. Results and discussion

After the simulation of the PEMFC single cell with straight channels using the commercial CFD ANSYS-Fluent code, the mesh independency and the validation of the obtained results are conducted, in which the mesh independency test and the comparison of the simulation results with the experimental results are presented in our previous works [17, 20].

Figures 2, 3, 4 and 5 show the hydrogen, oxygen and water mass fraction distributions as well as pressure distribusions obtained by the carried-out simulations using ANSYS-Fluent for three deferent inlet temperatures of both gases, air and fuel, (333, 343 and 353 K).

From Figures 2 and 3 it appears that whenever the inlet temperature value is low, the reactant consumption become better. Logically, a good conversion of these reactants that results in significant production of water as shown in Figure 4. Inversely, when the inlet temperature of both reactants is great, the oxygen and hydrogen consumption become low (Figures 2 and 3), this is translated by bad conversion of both reactants that leads to a reduction of produced water as shown in Figure 4 and can result of a significant reduction of produced electricity of the PEMFC.

Figures 5 show that the pressure profile is the same for the three studied inlet temperature and it is independent of any inlet temperature change.

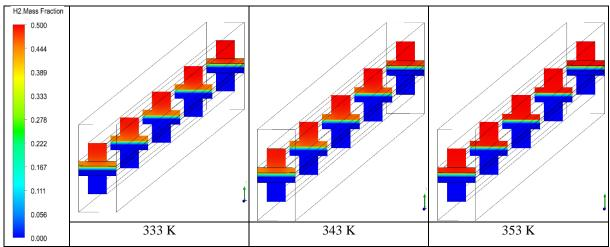


Figure 2. Hydrogen mass fraction distributions in the PEMFC single straight channels

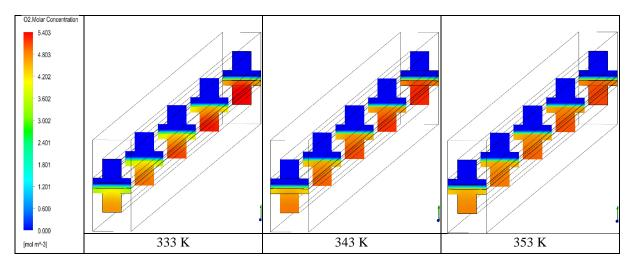


Figure 3. Hydrogen mass fraction distributions in the PEMFC single straight channels

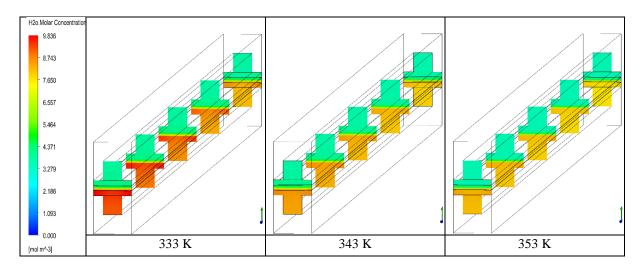


Figure 4. Water mass fraction distributions in the PEMFC single straight channels

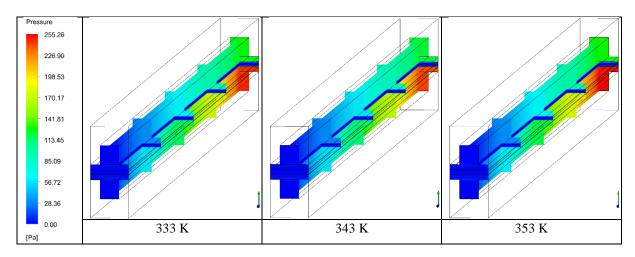


Figure 5. Pressure distributions in the PEMFC single straight channels

Figure 6 shows the polarization curves obtained by the carried-out simulations using ANSYS-FLUENT. Three deferent inlet temperatures of both gases, air, and fuel, (333, 343 and 353 K) have been investigated.

The lowest voltage and power density are obtained by the greater inlet temperature (353 K). The greater voltage and power density are obtained by the lowest inlet temperature (333 K). The variation in the inlet temperature values of the PEMFC has a remarkable influence on the cell performance at medium and higher current density as shown in Figure 6. Logically, the voltage and power density are inversely proportional to the inlet temperature of the studied PEMFC

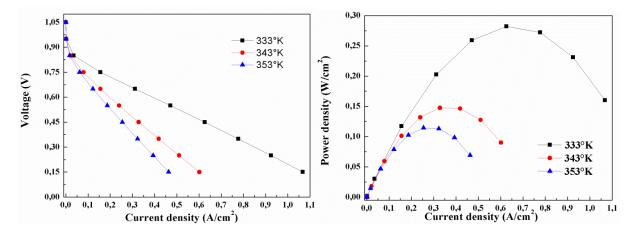


Figure 6. PEMFC polarization curves. a) Current density vs. voltage, b) Current density vs. power density

III. Conclusion

In this work that presents a continuation of our ones on the fuel cells, a three-dimensional CFD model is considered to investigate the impact of the inlet temperature impact on the current density, power density, pressure and hydrogen, oxygen, and water mass fractions' distributions of the single straight channel PEMFC. The considered three-dimensional model is supposed non-isothermal, single-phase steady-state and the domain of study is limited by a single PEMFC cell with straight channels according to co-flow arrangements. Fluent-ANSYS is used to solve the governing equations and to plot the results of the three studied gases inlet temperatures (333, 343 and 353 K).

From obtained results, it appears that whenever the inlet temperature value is low, the reactant consumptions become better. Logically, a good conversion of these reactants that results in significant production of water. Inversely, when the inlet temperature of reactants is great, the oxygen and hydrogen consumptions become low, this is translated by bad conversion of both reactants that leads to a reduction of produced water and can result in a significant reduction of produced electricity of the PEMFC. The pressure profile is independent of any inlet temperature change.

The results obtained show that the lowest voltage and power density are obtained by the greater inlet temperature (353 K). The greater voltage and power density are obtained by the lowest inlet temperature (333 K). The variation in the inlet temperature values of the PEMFC has a negative impact on the cell performance at medium and higher current density. Logically, the voltage and power density are inversely proportional to the inlet temperature of the studied PEMFC.

References

- J. Wang, Theory and practice of flow field designs for fuel cell scaling-up : A critical review. Appl. Energy. 157 (2015) 640–663.
- [2] P. Pei, H. Chen. Main factors affecting the lifetime of Proton Exchange Membrane fuel cells in vehicle applications: A review, Appl. Energy. 125 (2014) 60–75.
- [3] X. Li, I. Sabir. Review of bipolar plates in PEM fuel cells: Flow-field designs, Int. J. Hydrogen Energy. 30 (2005) 359–371.
- [4] H. Kahraman, M.F. Orhan, Flow field bipolar plates in a proton exchange membrane fuel cell: Analysis & modeling, Energy Convers. Manag. 133 (2017) 363–384.
- [5] A.P. Manso, F.F. Marzo, J. Barranco, X. Garikano, M. Garmendia Mujika. Influence of geometric parameters of the flow fields on the performance of a PEM fuel cell. A review, Int. J. Hydrogen Energy. 37 (2012) 15256–15287.

- [6] Cooper NJ, Smith T, Santamaria AD, Park JW. Experimental optimization of parallel and interdigitated PEMFC flow-field channel geometry. Int J Hydrogen Energy 2016;41:1213–23.
- [7] Muthukumar M, Karthikeyan P, Vairavel M, Loganathan C, Praveenkumar S, Senthil Kumar AP. Numerical studies on PEM fuel cell with different landing to channel width of flow channel. Procedia Eng 2014;97:1534–42.
- [8] Biyikoğlu A. Review of proton exchange membrane fuel cell models. Int J Hydrogen Energy 2005;30:1181– 212.
- [9] Chun JH, Park KT, Jo DH, Kim SG, Kim SH. Numerical modeling and experimental study of the influence of GDL properties on performance in a PEMFC. Int J Hydrogen Energy 2011;36:1837–45.
- [10] Zamel N. The catalyst layer and its dimensionality A look into its ingredients and how to characterize their effects. J Power Sources 2016;309:141–59.
- [11] Hu G, Li G, Zheng Y, Zhang Z, Xu Y. Optimization and parametric analysis of PEMFC based on an agglomerate model for catalyst layer. J Energy Inst 2014;87:163–74.
- [12] Khajeh-Hosseini-Dalasm N, Fesanghary M, Fushinobu K, Okazaki K. A study of the agglomerate catalyst layer for the cathode side of a proton exchange membrane fuel cell: Modeling and optimization. Electrochim Acta 2012;60:55–65.
- [13] Khazaee I, Ghazikhani M, Esfahani MN. Effect of gas diffusion layer and membrane properties in an annular proton exchange membrane fuel cell. Appl Surf Sci 2012;258:2141–48.
- [14] Akyalçin L, Kaytakoğlu S. Optimization of structural combinations on the performance of a PEMFC's MEA. J Power Sources 2008;180:767–72.
- [15] Alaefour I, Karimi G, Jiao K, Shakhshir S Al, Li X. Experimental study on the effect of reactant flow arrangements on the current distribution in proton exchange membrane fuel cells. Electrochim Acta 2011;56:2591–8.
- [16] Alaefour I, Karimi G, Jiao K, Li X. Measurement of current distribution in a proton exchange membrane fuel cell with various flow arrangements – A parametric study. Appl Energy 2012;93:80–9.
- [17] Abdallah Mohammedi, Youcef Sahli, Hocine Ben Moussa. Optimization study of the produced electric power by planar PEMFC-SCG. Renewable Energy Focus Volume 35, December 2020, pp. 72-83. <u>https://doi.org/10.1016/j.ref.2020.09.003</u>.
- [18] A. Kumar, R.G. Reddy, Effect of channel dimensions and shape in the flow-field distributor on the performance of polymer electrolyte membrane fuel cells. J. Power Sources. 113 (2003) 11–18. https://doi.org/10.1016/S0378-7753(02)00475-5.
- [19] D.H. Ahmed, H.J. Sung. Effects of channel geometrical configuration and shoulder width on PEMFC performance at high current density. J. Power Sources. 162 (2006) 327–339. doi:10.1016/j.jpowsour.2006.06.083.
- [20] Abdallah Mohammedi, Youcef Sahli, Hocine Ben Moussa. 3D investigation of the channel cross-section configuration effect on the power delivered by PEMFCs with straight channels. Fuel, Volume 263, 1 March 2020, pp.116713. https://doi.org/10.1016/j.fuel.2019.116713.
- [21] S. Cano-andrade, A. Hernandez-guerrero, M.R. Von Spakovsky. Current density and polarization curves for radial flow field patterns applied to PEMFCs (Proton Exchange Membrane Fuel Cells). Energy. 35 (2010) 920–927. doi:10.1016/j.energy.2009.07.045.
- [22] É. Fontana, E. Mancusi, V. Cocco, A. Augusto, U. De Souza, S.M.A. Guelli, U. De Souza. Study of the effects of flow channel with non-uniform cross-sectional area on PEMFC species and heat transfer. Int. J. Heat Mass Transf. 54 (2011) 4462–4472. doi:10.1016/j.ijheatmasstransfer.2011.06.037.
- [23] Jang, C. Cheng, W. Liao, Y. Huang, Y. Tsai, Experimental and numerical study of proton exchange membrane fuel cell with spiral flow channels. Appl. Energy. 99 (2012) 67–79. doi:10.1016/j.apenergy.2012.04.011.
- [24] N. Guo, M.C. Leu, U.O. Koylu. Bio-inspired flow field designs for polymer electrolyte membrane fuel cells. Int. J. Hydrogen Energy. 39 (2014) 21185–21195. doi:10.1016/j.ijhydene.2014.10.069.
- [25] N. Pourmahmoud, H. Sadeghifar, A. Torkavannejad. A novel, state-of-the-art tubular architecture for polymer electrolyte membrane fuel cells: Performance enhancement, size and cost reduction. Int. J. Heat Mass Transf. 108 (2017) 577–584. doi:10.1016/j.ijheatmasstransfer.2016.12.058.

- [26] S. Shimpalee, J.W. Van Zee. Numerical study on rib/channel dimension of flow-field on PEMFC performance. Int. J. Hydrogen Energy. 32 (2007) 842–856. doi:10.1016/j.ijhydene.2006.11.032.
- [27] Abdallah mohammedi, Hocine Ben moussa, Monsaf Tamerabet, Youcef SAHLI. Numerical Investigation of the Effects of Channel Cross Section Shape on the Tubular PEMFC Performance. Journal of Advanced Research in Fluid Mechanics and Thermal Sciences Issue 1, 66 (2020) 84-103.
- [28] Slimane Laribi, Khaled Mammar, Messaoud Hamouda, Youcef Sahli. Impedance model for diagnosis of water management in fuel cells using artificial neural networks methodology. International Journal of Hydrogen Energy, October, issue 38, 41 (2016) 17093-17101.
- [29] Youcef Sahli, Bariza Zitouni, Hocine Ben-Moussa. Solid Oxide Fuel Cell Thermodynamic Study. Çankaya University Journal of Science and Engineering, November, issue 2, 14 (2017) 134-151.
- [30] Tamerabet Monsaf, Ben Moussa Hocine, Sahli Youcef, Mohammedi Abdallah. Unsteady three-dimensional numerical study of mass transfer in PEM fuel cell with spiral flow field. International Journal of Hydrogen Energy, 12 January, issue 2, 42 (2017) 1237-1251. http://dx.doi.org/10.1016/j.ijhydene.2016.12.084.
- [31] Slimane Laribi, Khaled Mammar, Youcef Sahli, Khaled Koussa. Air supply temperature impact on the PEMFC impedance. Journal of Energy Storage, June, issue 1, 17 (2018) 327–335.
- [32] Y Sahli, B Zitouni, H Benmoussa. Etude numérique tridimensionnelle de l'effet de la température d'entrée des gaz sur la production de chaleur dans une pile à combustible SOFC planaire. Revue des Energies Renouvelables, Novembre, issue 2, 21 (2018) 173-180.
- [33] Youcef Sahli, Bariza Zitouni, Hocine Ben-Moussa. Thermodynamic Optimization of the Solid Oxyde Fuel Cell Electric Power. University Politehnica of Bucharest Scientific Bulletin Series B-Chemistry and Materials Science, June, issue 2, 80 (2018) 159-170.
- [34] Youcef Sahli, Hocine Ben-Moussa, Bariza Zitouni. Optimization Study of the Produced Electric Power by SOFCs. International Journal of Hydrogen Energy, August, issue 39, 44 (2019) 22445-22454. http://dx.doi.org/10.1016/j.ijhydene.2018.08.162.
- [35] LARIBI, S., MAMMAR, K., ARAMA, F. Z., & GHAITAOUI, T. (2019). Analyze of Impedance for Water Management in Proton Exchange Membrane Fue Fells Using Neural Networks Methodology. Algerian Journal of Renewable Energy and Sustainable Development, 1(01), 69-78.
- [36] Youcef Sahli, Bariza Zitouni, Houcine Moungar Hocine Ben-Moussa. Three-dimensional Numerical Study of the Anode Supported Intermediate Temperature Solid Oxide Fuel Cell Overheating. International Journal of Heat and Technology, December, issue 4, 37 (2019) 1099-1106. https://doi.org/10.18280/ijht.370419.
- [37] Hafsia Abdenebi, Bariza Zitouni, Hocine Ben Moussa, Djamel Haddad, Hadda Zitouni, and Youcef Sahli. Inlet Methane Temperature Effect at a Planar SOFC Thermal Field under Direct Internal Reforming Condition. Springer International Publishing Switzerland 2015 / Progress in Clean Energy, volume 2, I. Dincer et al. (eds.). DOI 10.1007/978-3-319-17031-2_41.
- [38] Sahli Youcef, Zitouni Bariza, Ben Moussa Hocine, and Abdenebi Hafsia. Three-Dimensional Numerical Study of the Heat Transfer on the Planar Solid Oxide Fuel Cell: Joules Effect. Springer International Publishing Switzerland 2015 / Progress in Clean Energy, volume 1, I. Dincer et al. (eds.). DOI 10.1007/978-3-319-16709-1_32.
- [39] Djamel Haddad, Kafia Oulmi, Hocine Benmoussa, Zeroual Aouachria, and Sahli Youcef. Modeling of Heat Transfer in the PEMFC: Velocity Inlet and Current Density Effect. Springer International Publishing Switzerland 2015 / Progress in Clean Energy, volume 1, I. Dincer et al. (eds.). DOI 10.1007/978-3-319-16709-1_33.